# Brandon Valley School District District Learning Plan March 23-27, 2020

Grade 1 Reading



## **Brandon Valley School District Distance Learning Plan**

LESSON/UNIT: Main Idea SUBJECT/GRADE: Reading/1st DATES: March 23-27, 2020

What do students need	It is not necessary for students to print worksheets. Students can write the answers or					
to do?	blank piece of paper if they do not have access to a printer.					
Link to BV instructional						
video for week of	Monday (3/23):					
March 23-27, 2020	Read any book					
	Complete the "Main Idea" worksheet pg. 27					
	Tuesday (3/24):					
	Write a thank you note to someone. Use the "Letter Format" worksheet if you want					
	Wednesday (3/25):					
	Complete Adjective Worksheet pg.479					
	Thursday (3/26):					
	Read any book. Make a list of adjectives you found while reading.  - I (2/27)					
	Friday (3/27):					
	Read "Selling Flowers" passage pg. 147					
	Complete worksheet pg. 148					
What do students need	"Main Idea" Worksheet pg. 27					
to bring back to school?	Thank you note  Thank you note					
to bring back to school:	Adjective Worksheet pg. 479					
	List of Adjectives worksheet					
	"Selling Flowers" worksheet page 148					
	s deming the west worksheet page 1 to					
What standards do the	RI.1.1 Identify the main topic and retell key details of text.					
lessons cover?	RI.1.8 Identify the reasons an author gives to support points in a text.					
	W.1.5 With guidance and support from adults, focus on a topic, respond to questions and					
	suggestions from peers, and add details to strengthen writing as needed.					
	L.1.F Use frequently occurring adjectives.					
	RF.1.4 Read with sufficient accuracy and fluency to support comprehension.					
What materials do I	Necessary Materials					
need? What extra	"Main Idea" Worksheet pg. 27					
resources can I use?	Thank you note					
	Adjective worksheet pg. 479					
	List of Adjectives Worksheet					
	"Selling Flowers" worksheet page 148					
What can students do if	Read 20 minutes per day					
they finish early?	• <u>www.starfall.com</u>					
	Write a story about what you did today					
	• <u>www.storylineonline.net</u>					
	Brain Pop (Main Idea & adjectives) - District Username: bvlynx (email your teacher					
	for password)					
	https://jr.brainpop.com/readingandwriting/comprehension/mainidea/					
	<ul> <li>https://jr.brainpop.com/readingandwriting/word/adjectivesandadverbs/</li> </ul>					

## Who can we contact if we have questions?

#### **Brandon Elementary**

#### **Building Principal:**

Mr. Horst- Merle.horst@k12.sd.us

**Teachers:** 

Ms. Darling- Sarah.Darling@k12.sd.us
Ms. Grabinski- Jillian.Grabinski@k12.sd.us
Ms. Lindron Frin Lindron @k12.sd.us

Ms. Lindner- <u>Erin.Lindner@k12.sd.us</u>
Ms. Meier- <u>Heidi.Meier@k12.sd.us</u>
Ms. Visser- <u>Erin.Visser@k12.sd.us</u>

#### **Fred Assam Elementary**

#### **Building Principal:**

Ms. Foster- susan.foster@k12.sd.us

**Teachers:** 

Ms. Bisbee- <u>Erin.Bisbee@k12.sd.us</u>
Ms. Brakke- <u>Brandy.Brakke@k12.sd.us</u>
Ms. Felder- <u>Sarah.Felder@k12.sd.us</u>
Ms. Herbers- <u>Cathie.Herbers@k12.sd.us</u>
Ms. Kringen- <u>Merissa.Kringen@k12.sd.us</u>

#### **Robert Bennis Elementary**

#### **Building Principal:**

Ms. Hofkamp- Kristin. Hofkamp@k12.sd.us

#### **Teachers:**

Ms. Childress- <u>Jamee.Childress@k12.sd.us</u>

Ms. Dekker- <u>Sue.Dekker@k12.sd.us</u>
Ms. Dieren- <u>Megan.Dieren@k12.sd.us</u>
Ms. Peters- <u>Anne.Peters@k12.sd.us</u>
Ms. Lutz- Alyssa.Lutz@k12.sd.us

Valley Springs Elementary

Building Principal: tanya.palmer@k12.sd.us

Teacher:

Ms. Huska-Teri.Huska@k12.sd.us

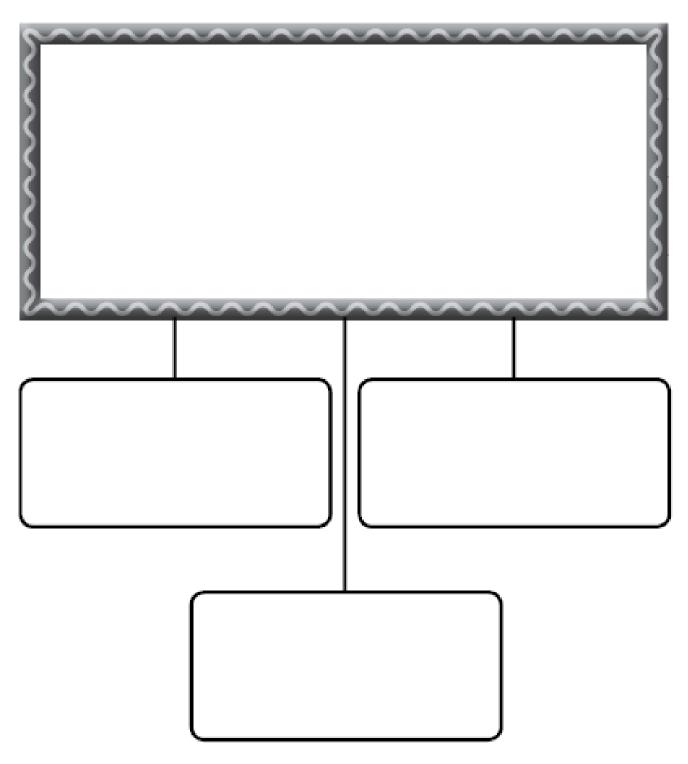
#### **Notes:** Happy Reading and Writing!

It is not necessary for students to print worksheets. Students can write the answers on a blank piece of paper if they do not have access to a printer.

#### Instructional materials are posted below (if applicable)

Brandon Valley School District

# Main Idea






Suggestions: Use this chart to help children understand the main idea of what they read. Asic What is the story about? Write children's responses in the top box. Have children draw or dictate in the smaller boxes other things they remember from the story.

_	
Ė	
á	
ä	
ă	
2	
_	

Letter Format					
Dear,					

# Adjectives for How Many and Articles

Some adjectives tell how many. The adjectives a, an, and the are called articles.



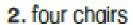
three dogs



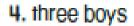
the baby

**Draw** lines to match the words to the pictures. Say each adjective in a sentence.

L two cribs



five pictures



5. a house













Home Activity Your child learned about adjectives for how many. Read a counting story with your child. Have your child point out the adjectives that tell how many and use his or her fingers to show how many Home each adjective describes.

## List of adjectives you found while reading a book

Name	
------	--

## Read the selection. Then answer the questions that follow.

### **Selling Flowers**

Bob came to the park every week to sell picked flowers. He called, "Fresh flowers for sale!"

Lee said, "Sell me ten red roses."

"No red roses for sale," said Bob. "I can sell you red mums or a nice daisy."

"I just like roses," said Lee. "I do not want mums or a daisy."

Bob came back the next week. He had ten red roses to sell to Lee.

Lee said, "I do not want roses. I will take ten red mums and one nice, fresh daisy."

understanding of their central message or lesson. Literature 3. Describe characters, settings, and major events in a story, using key details.

1 Copyright © Pearson Education, Inc., or its affiliates. All Rights Reserved.