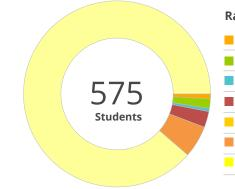


ROBERT BENNIS ELEMENTARY

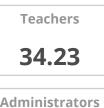
BRANDON VALLEY Grade Levels: KG-04

Principal: Kristin Hofkamp

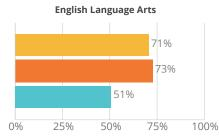


SCHOOL ENROLLMENT

ace/Ethnicity		Additional Services		
American Indian/Alaska Native	0.9%	Economically Disadvantaged	4.9%	
Asian	1.6%	English Learners	0.4%	
Black/African American	0.5%	Foster Care	0.3%	
Hispanic/Latino	3.0%	Homeless	0.0%	
Native Hawaiian/Pacific Islander	0.0%	Migrant	0.0%	/
Two or More Races	5.4%	Military Connected	3.9%	
White/Caucasian	88.7%	Students with Disabilities	14.4%	



1.00



English Language Arts

25%

0%

64%

53%

50%

67%

75%

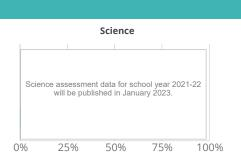
100%

Mathematics 74% 64% 43% 0% 25% 50% 75% 100%

District

State

STUDENT PERFORMANCE



ENGLISH LEARNERS ON TRACK

Access

* There were not any English Learners at this

School during this school year.

50%

75%

100%

25%

0%

STUDENT PROGRESS

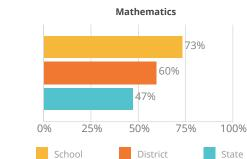


Image: School District State Overall school SPI scores will not be reported in the 2021-2022 public report card, however school support designations are shown at the top of the front page for each school. SPI scores were calculated and reported only in the private report card. Chronic Absenteeism Rate 3%

School