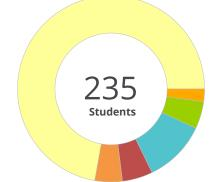


BRANDON VALLEY Grade Levels: KG-04

Principal: Tanya Palmer

SCHOOL ENROLLMENT

Race/Ethnicity		Additional Services			
American Indian/Alaska Native	2.1%	Economically Disadvantaged	12.8%	Teachers	
Asian	4.7%	English Learners	11.5%	16 72	
Black/African American	11.1%	Foster Care	1.2%	16.73	
Hispanic/Latino	5.1%	Homeless	0.0%	Administrators	
Native Hawaiian/Pacific Islander	0.0%	Migrant	0.0%		
Two or More Races	4.7%	Military Connected	2.0%	0 5 0	
White/Caucasian	72.3%	Students with Disabilities	13.6%	0.50	



English Language Arts

0%

0%

25%

25%

51%

50%

English Language Arts

75%

73%

75%

65%

53%

50%

67%

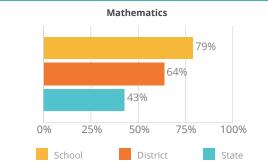
75%


DEPARTMENT OF EDUCATION

south dakota

ing. Leadership. Service.

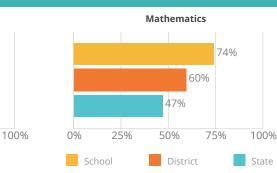
STUDENT PERFORMANCE





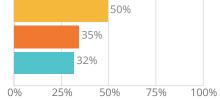
STUDENT PROGRESS

100%



OVERALL SCORE

ENGLISH LEARNERS ON TRACK Access



Attendance Rate 86% Overall school SPI scores will not be reported in the 2021-2022 public report card, however school support designations are shown at the top of the front page for each school. SPI scores were calculated and reported only in the private report card. Chronic Absenteeism Rate 15%